

## QBI Deduction Flowchart






## Are you married filing jointly?



Is your taxable income?

Is your taxable income?

> \$315,000

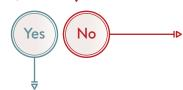


Deduction is **QBI × 20%** 



Is your taxable income?

> \$415,000

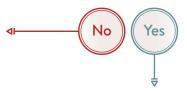


Phased In Limitations

on QBI deductions

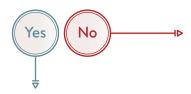
Is your taxable income?

> \$207,500



Are you in a specified

service business?



No deduction allowed

Deduction is lesser of...

**QBI × 20%** 

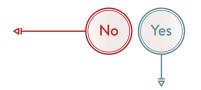
Or greater of...

50% of Wages

Or...

25% of Wages + 2.5% of **Unadjusted Basis**  Are you in a specified

service business?



No deduction allowed



818.861.9409

877.459.5424

tax@approvedtopay.com

PO Box 376, Burbank, CA 91503

STAY CONNECTED





